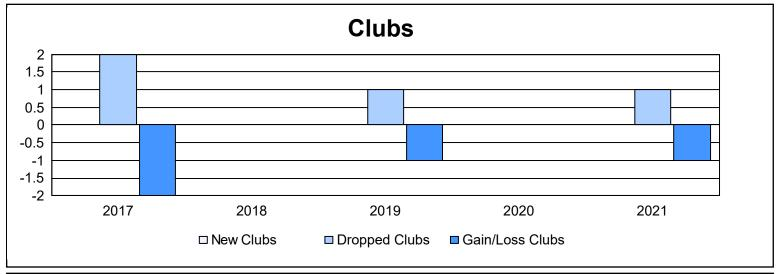
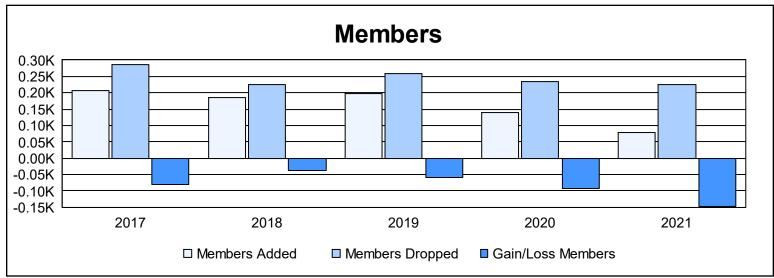
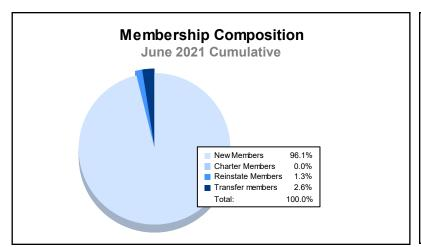
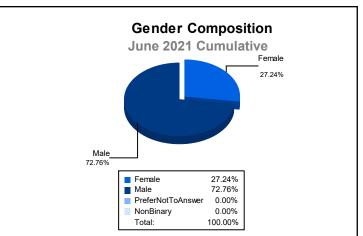
District 106 B As of June 2021 Cumulative

Year	New Clubs	Dropped Clubs	Gain/ Loss Clubs	New Members	Charter Members	Reinstate Members	Transfer Members	Total Member Added	Total Members Dropped	Gain/ Loss Members
2016-2017	0	2	-2	199	1	0	6	206	287	-81
2017-2018	0	0	0	177	1	0	8	186	225	-39
2018-2019	0	1	-1	192	1	1	5	199	259	-60
2019-2020	0	0	0	135	1	1	4	141	234	-93
2020-2021	0	1	-1	74	0	1	2	77	226	-149
Average	0	1	-1	155	1	1	5	162	246	-84









MBR0065 Page 2 of 2 8/17/2021 9:40:53AM